


Put your heart into art

Create your gallery on our virtual experience day


Lego Block Prints

Why not use lego to create some really interesting block prints?

Remember to put down something to cover your table and wash your bricks straight after.




Decide on your design by laying blocks on your paper.



You are now ready to start making your own designs. Printing a block at a time is a good idea but you can draw around your blocks so that you remember what goes where too.



When you are happy with it you can put some paint onto your paper plate. Using a small piece of sponge dab the blob of paint until it becomes even.




Add more prints over the top for a more detailed design





Now press your first brick into it and then carefully press the block onto your paper



Let your imagination run wild. You can use more than one colour, as well as different sizes and shapes of blocks, both sides of the blocks make good prints.



